
www.irLanguage.com




Workbook Starter Herbert Puchta

Günter Gerngross

Peter Lewis-Jones






	Hello	2	6	On the farm	58	
1	My classroom	8	7	I'm hungry!	68	
2	My family	18	8	All aboard!	78	
3	My face	28	9	Party clothes	88	
4	Toys	38		Cut-outs	99	
5	My house	48		مرجع آموزش زبان ایوانیان		


این مجموعه با لوگوی مرجع زبان ایرانیان irLanguage به صورت نشر برخط و حامل به ثبت رسیده است. کپی برداری از آن خلاف قانون، شرع و اخلاق است و شامل پیگرد خواهد شد.

Liello

Match and say the names.




1 Trace and match.






1 Listen and trace.















(3)

















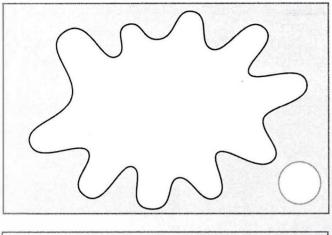
Think! Look and colour.

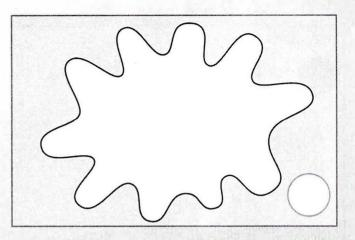





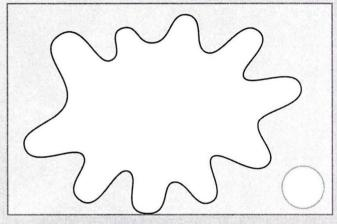



Colour. Say the words.














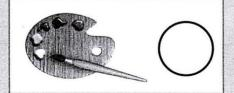
Draw faces. 😊 😑 🙁
















1 My elassroom


1 Find and colour.





1 Listen and circle.










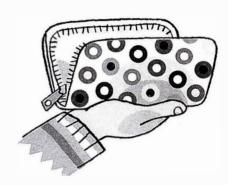




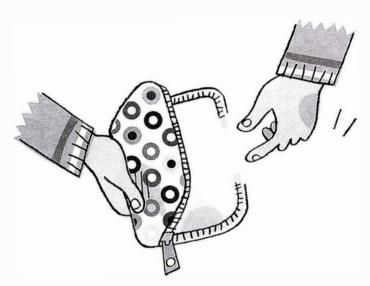
Draw and colour.

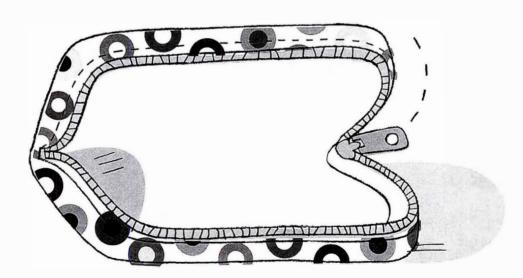
















1 Think! Count and match.



one, two, three, four, five, six

Listen and trace.


1







2






(3)







4






Think! Look and colour.










Listen and colour. Colour to match.



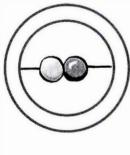



















Look and circle.






























5





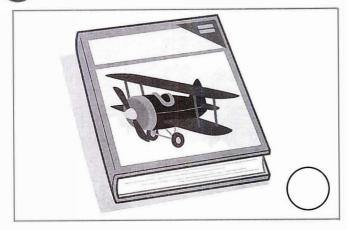



1


Make a collage.





Say the words. Colour the circles.















Draw faces. 😊 😑 🙁







My femily

Circle and say the words.


















































1 CD1 Listen and circle.




Point and say the names and the words.
















Draw lines. Colour and make sentences.





1 Listen and trace.



1 Think! Look and colour.







Look and draw.

















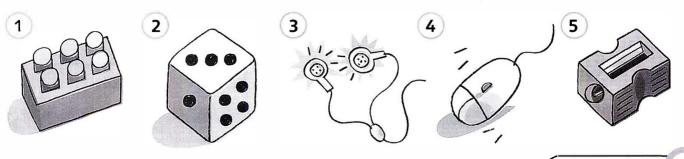






Think! Look and say the family words.










Make an ice lolly stick family.





Say the words. Colour the circles.















2 Draw faces. 😊 😑 🙁









3 My face


Colour the clown.





Describe your clown. Colour your friend's clown.

















How are you feeling today? Complete the face.














2







(3)






4






1 Listen and trace.


















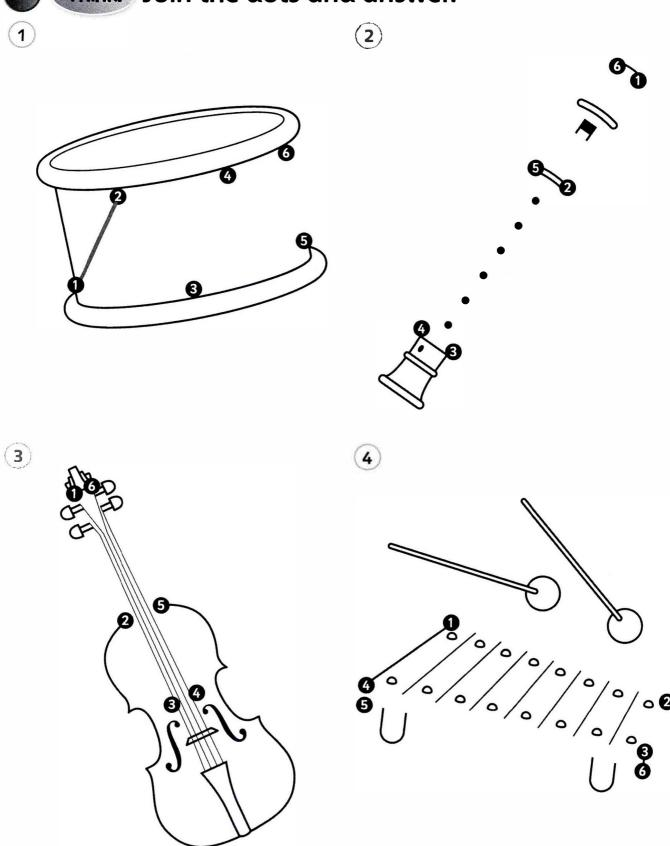









Think! Join the dots and answer.






Think! Look and draw.











Make a xylophone.








Say the s


Say the words. Colour the circles.
















Draw faces. 😊 😑 🙁

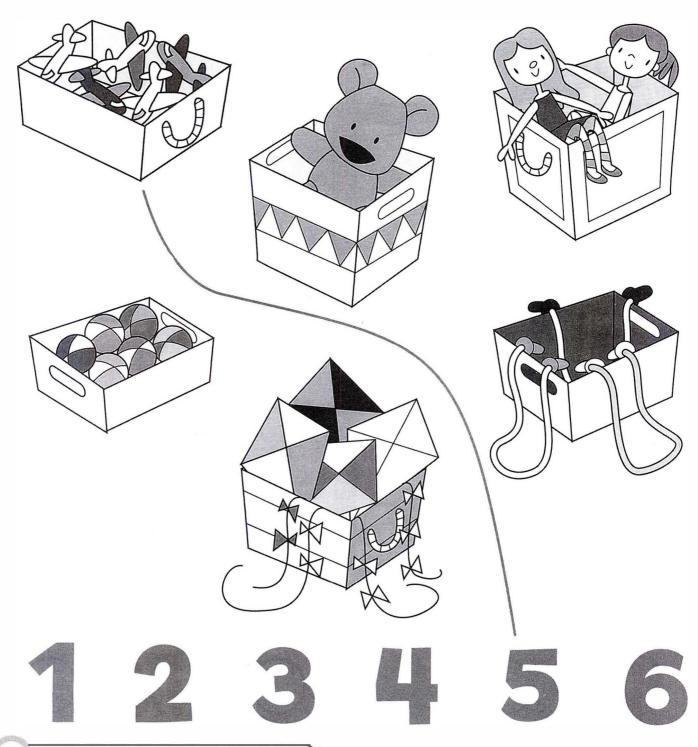






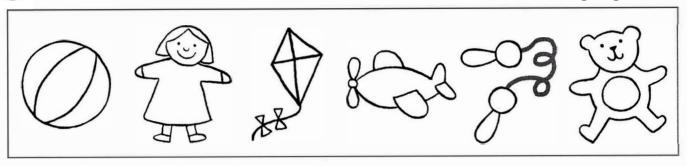
4 Toys


Think! Count and match.




Oraw four toys.

www.irLanguage.com







Describe your picture. Draw your friend's picture.




Complete the toys. Draw the missing toy.






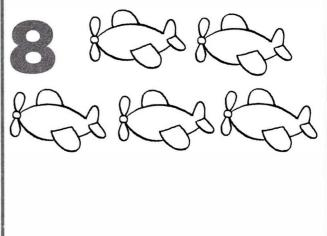


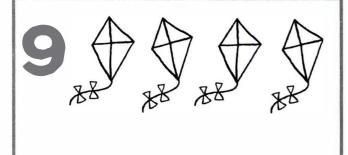
Listen and colour.




Think! Count and draw.








1 Listen and trace.




42 Story practice

Think! Look and colour.







1

Look and draw two ropes and three balls.






Think! Look and circle red and blue





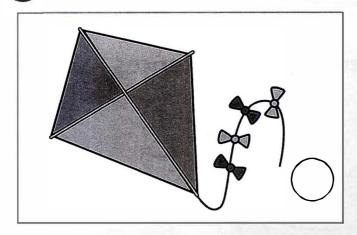



Make a paper plane.







Say the words. Colour the circles.

















2 Draw faces. 😊 😑 🕱

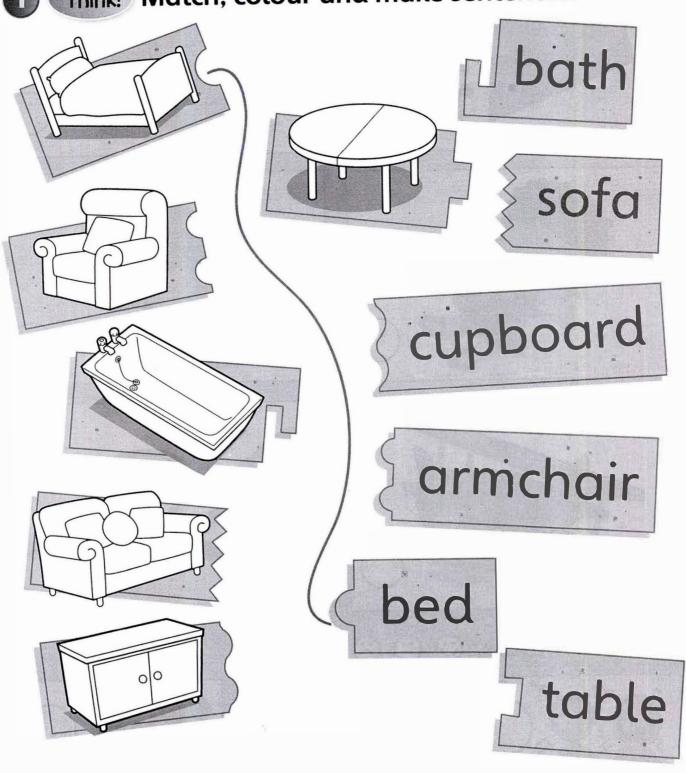






5 My house


Think! Match, colour and make sentences.



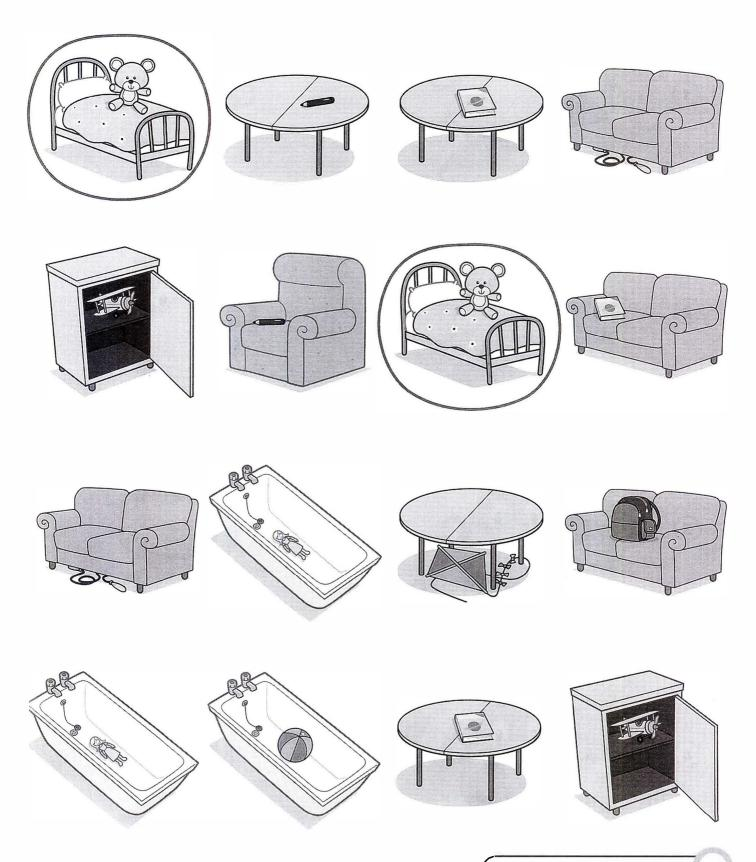
1 CD2 Listen and circle.




Oraw lines.




Find pairs and circle.



1 Listen and trace.



















Think! Look and colour.








	and the second	
A	CD2	
	0	
CILL.	11	_
1	SECOND TO SECOND	


Listen and colour.

1	2	3	4	5	6

Think! Look and colour.




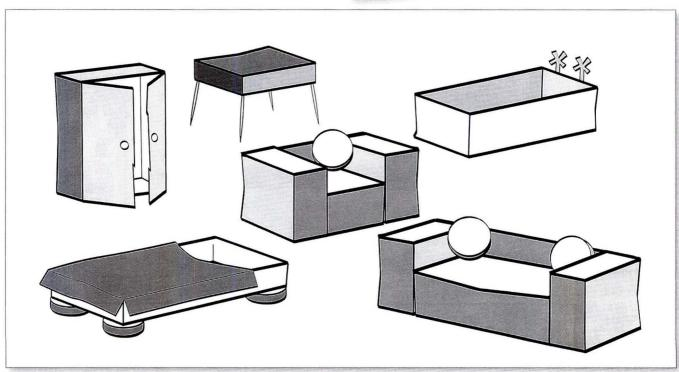




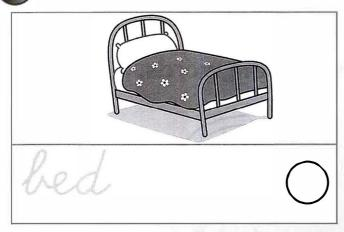
2 3

Make dolls' furniture.




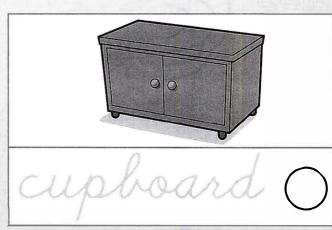



Say the words and trace. Colour the circles.

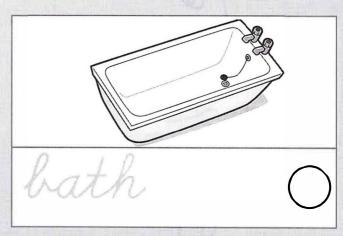













Draw faces. 😊 😑 🙁









6 on the farm


Complete the animals. Say the words.

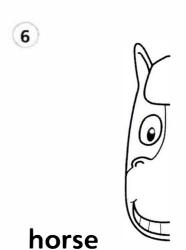












Oraw your favourite animals.




1 Listen, point and say the words.




Listen and colour. Follow the paths.




1 Listen and trace.





















Think! Look and colour.










Match. Where do they live?




1 Think! Look and cross out.










Make a woolly sheep.





1 Say the words and trace. Colour the circles.















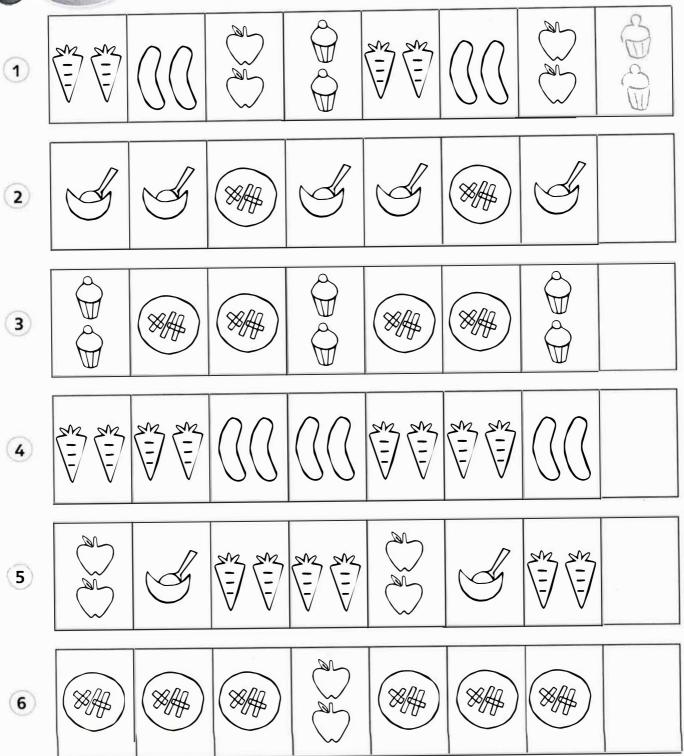







7 I'm hungry!

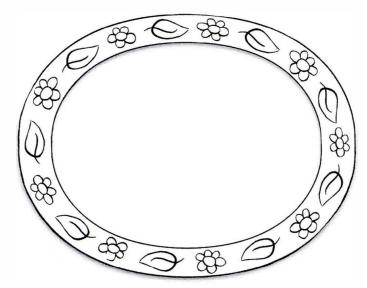
Think! Look, draw and say the words.








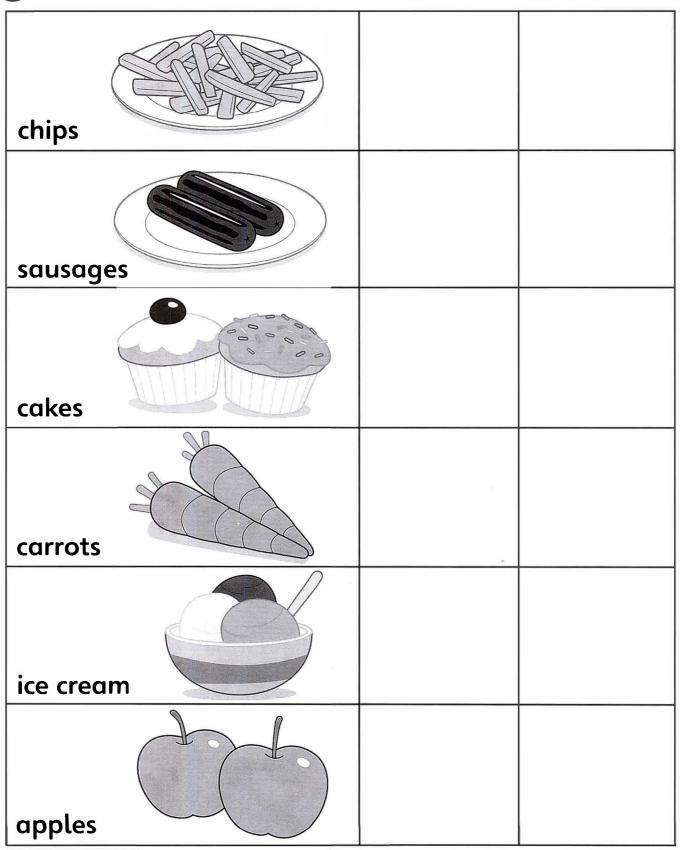
Draw your favourite food.






1

Draw faces. \odot \odot Tell your friend and draw.




1 Listen and trace.















3







4






Think! Look and colour.







Oraw lines. Describe the meals.



1 Think! Look and circle.











(2)












3













4















Make biscuit faces.





Say the words and trace. Colour the circles.















Draw faces. 😊 😑 🙁









8 All aboard!

Think! Match, colour and make sentences.




Follow the lines. Make sentences.






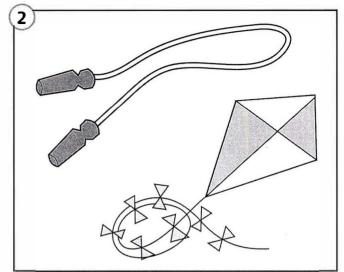
1 Listen, point and say the words.




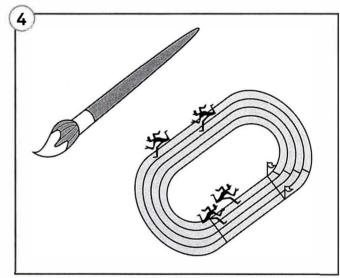
1 CD2 42

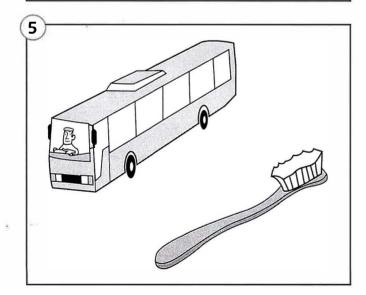
Think! Listen and circle.


















1 Listen and trace.



















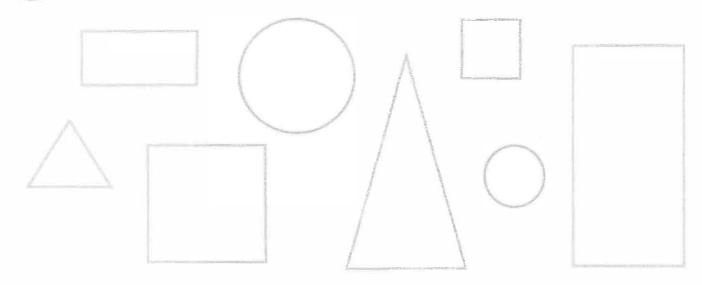
Think! Look and colour.








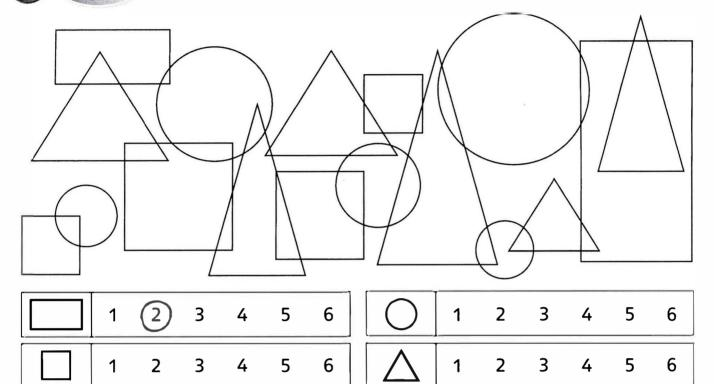
Trace with four colours to match.



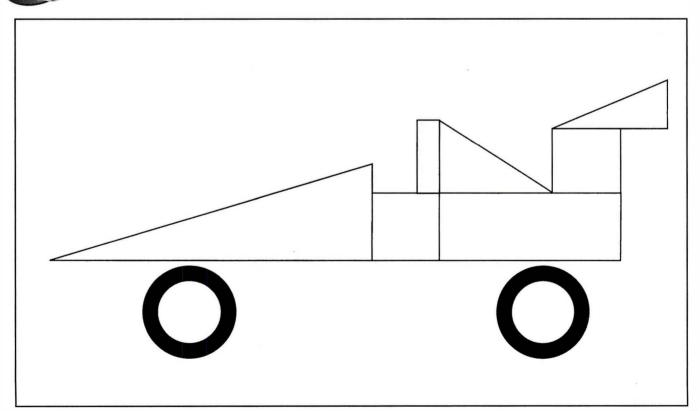
2 Draw and say the shapes.




Think! Count and circle.




2 Listen and colour.

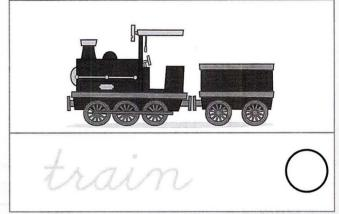



Have a boat race.





Say the words and trace. Colour the circles.















Draw faces. 😊 😑 🙁











9 Party clothes

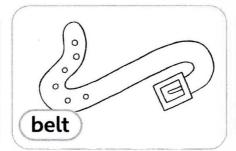
Colour and describe.
















Draw five lines. Guess with your friend.




Think! Follow the food and drink.




Find five differences.







Think! Look and cross out.



1 CD2 Listen and trace.
















(3)







4






Think! Look and colour.







CD2	Listen	and	col	our.
58		ullu	COL	oui.

1 2 3 4 5 6 7 8 9 10


2 Think! Look and colour.



Colour. Follow the lines. Describe the uniforms.





Make a pirate hat.





Say the words and trace. Colour the circles.
















Draw faces. 😊 😑 🙁


























































Superviols

Workbook Starter

Are you ready to become one of the Super Minds?

This exciting seven-level course, from a highly experienced author team, enhances your students' thinking skills, improving their memory along with their English.

- Develop creativity with visualisation exercises and art and craft activities
- Explore social values with lively stories
- Encourage cross-curricular thinking with fascinating 'English for school' sections

This Workbook features a page of activities to accompany each page of the Student's Book.

FREE extra resources can be downloaded from www.cambridge.org/elt/superminds

مرجع زبان ایر انیان

Super Minds Level	CEFR Level	Cambridge ESOL exams	
Level 6	A2-B1	Towards Preliminary	
Level 5	A2	Flyers/Key	
Level 4	0.1	Movers	
Level 3	A1		
Level 2		Marie Committee	
Level 1		Starters	
Starter			

Starter

Student's Book with DVD-ROM Workbook Teacher's Book Teacher's Resource Book

Class Audio CDs
Flashcards
Classware and
Interactive DVD-ROM IMP

Other resources you can use:





Includes mini
picture cards for
classroom games and
group activities!



CAMBRIDGE UNIVERSITY PRESS

www.cambridge.org



www.irLanguage.com